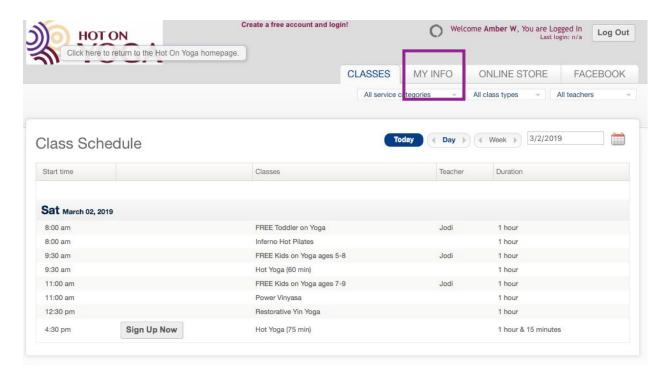
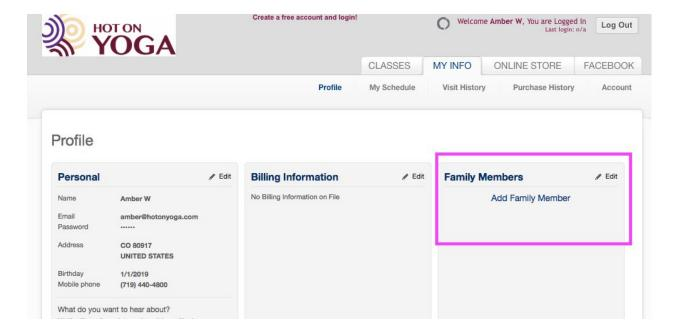
How to add your child to your account:

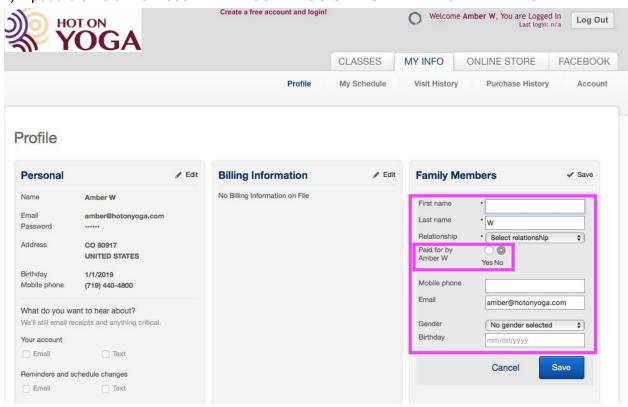
- 1) Log in to you MBO account at https://clients.mindbodyonline.com/launch
- 2) Go to My Info



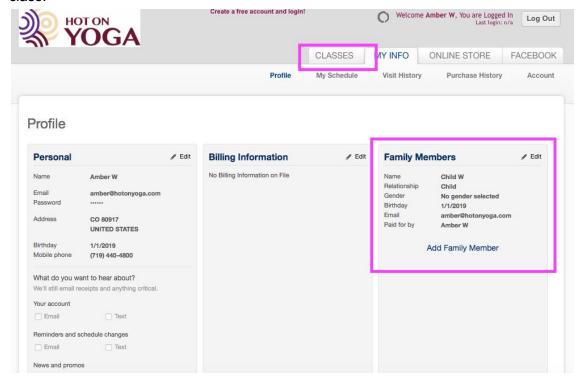
3) Add your family member. If you've already brought kiddos in for KOY, you might already see them here! **Then go to step 6.**



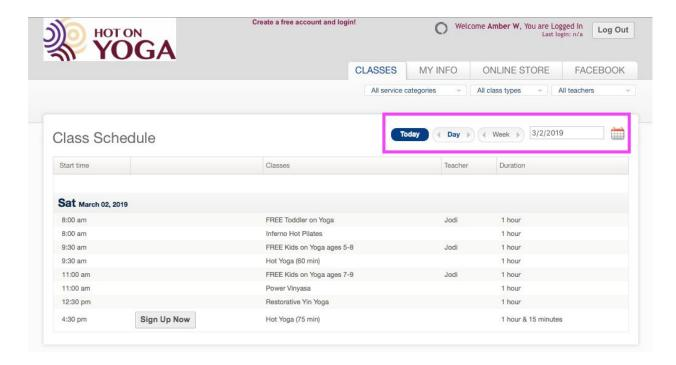
4) Input the child's information. MAKE SURE YOU SELECT "PAID FOR BY... YES"



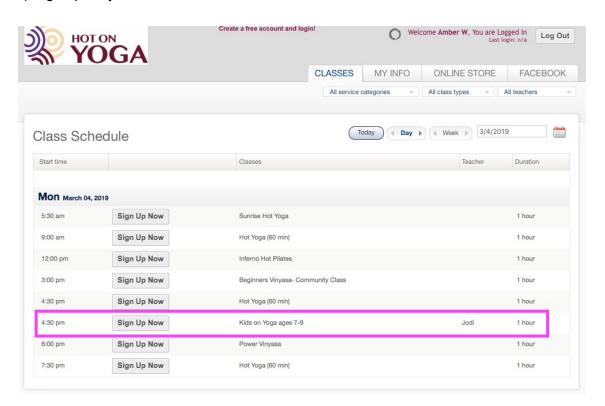
5) You'll see your child listed under your account now. Click Classes to register your child for a class.



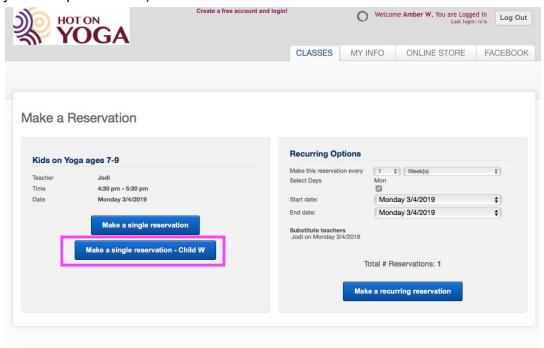
6) Select the day you are looking for



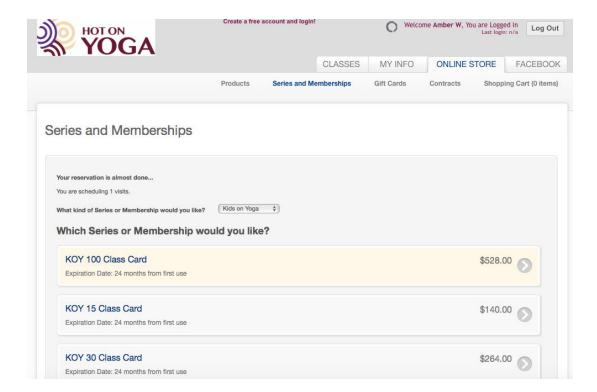
7) Sign up for your KOY class



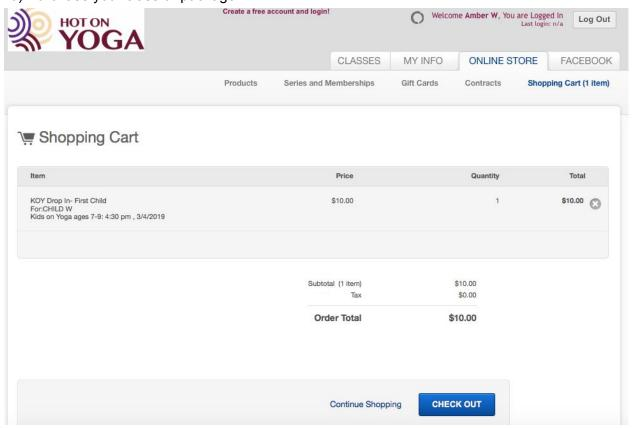
8) Select the person who needs to be in this class (the top button without a name is to sign yourself up for a class)



9) If you already have a package for your child- you will be directed to a confirmation page. If you need to pay for this child - you'll be taken to this page. If you have multiple children, we would love to give you a 50% discount on any sibling accounts. Come in to the studio to make this package purchase to receive the discount.



10) Purchase your class or package



11) Don't forget to sign up for your own class! Please arrive to class 20 minutes early so you have plenty of time to check in yourself and your child.